Multi-Wavelength Pyrometers



Some materials can be difficult or near impossible to measure with precision using single-wavelength or ratio pyrometers because of their complex emissivity characteristics. These types of materials are called non-greybody materials and their emissivity varies with wavelength.

Typical Non-Greybody Materials

- Aluminum
- Magnesium
- Stainless Steel
- Brass
- Bronze
- Copper
- Zinc

How Multi-Wavelength Pyrometers Work

- Multi-wavelength pyrometers use application specific algorithms to characterize infrared energy and emissivity across the measured wavelengths to accurately calculate both the actual temperature and emissivity of these complex non-greybody materials
- Algorithms have been developed and refined from extensive data collected from off-line simulations and on-line trials
- Each multi-wavelength sensor can hold up to eight selectable algorithms, so that the same pyrometer can be used for multiple applications

Popular Multi-Wavelength Applications

- Aluminum & Copper: Extruded Surface, Rolled Surface, Cast Surface, Sheared Surface, Forged Surface, Brazing Operations, Coating Preheat, Dies & Molds
- Steel & Zinc: Cold Rolled Steel, High Alloy Steels, Electical Steel, Zinc-Coated Steel, Shot-Blasted Pipe, High Strength Bearings, Motor Rotors
- Other: Glass Molds and Plungers, Magnesium Strip, All Other Non-Greybody Materials Listed Above

Specifications

Multi-Wavelength Technologies




Mu	lti-Wavelength Specifications				
Temperature Limits	200 to 4500°F / 95 to 2475°C (actual ranges vary by model)				
Spectral Response	Range of precisely selected narrow wavelength bands				
Optical Resolution	Range of optics selectable by model				
Accuracy	0.25% of reading or 2°C whichever is greater				
Repeatability	Better than 1°C				
E-Slope	0.000 to 2.000				
Response and Update Time	50ms (initial response) with 25ms update time				
Analog Output	0/4-20mA output (max impedance 1000 ohms)				
Alarms	One field-selectable N.O. or N.C. Relay rated 1A@24V				
Analog Input	4-20mA/0-20mA input (impedance 250 ohms)				
Digital Communications	Bi-Directional RS485 and RS232 Multidrop communications available				
Human Interface	Built-in menu system with Averaging, Peak/Valley Hold (Time or Temp Reset), Programmable Outputs & Alarms & ESP Filters				
Measured Parameters	Filtered and Unfiltered Temperature, Ambient Temperature, Signal Strength/Emissivity, Signal Dilution & Rate of Change				
Input Power	24Vdc (300mA)				
Ambient Temperature Limits	0 to 150°F / -17 to 65°C with Water Cooling Plate: 350°F/175°C (varies with water rate & temp) with Protective Cooling Jacket: 600°F / 315°C Fiber Optic Cable & Lens Barrel: 400°F / 200°C				
Enclosure Rating	Corrosion resistant enclosure w/ NEMA4X (IP65) rating. Optional IECEX and ATEX enclosures are available				
Weight	3.6lbs (1.6kg)				
Dimensions	3.5in x 3.5in x 8.25in / 89mm x 89mm x 210mm				
Certification	Calibration certificate is standard with each unit CE: EMI / RFI for heavy industry; LVD (Low Voltage Directive)				
Warranty	2 years				

Multi-Wavelength Technology

Sample Field of View

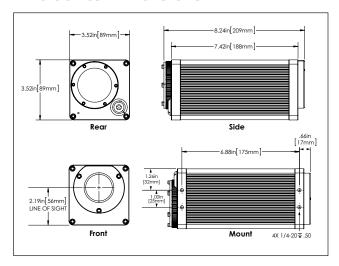
Multi-wavelength pyrometers may be used at any distance as long as the measured target fills the sensor's viewing area (i.e. a full FOV).* The diameter (d) of the viewing area is calculated as d=D/F where D is the focal distance of the sensor from the target and F is the optical resolution factor of the sensor.

*Aluminum extruded profiles and rolled bar algorithms can tolerate partial FOV.



Popular MW Pyrometer Applications MW Wavelength Code **Applications** 10 20 25 **Aluminum Extrusion and Forging Aluminum Rolling Mill Aluminum and Copper Billets** Copper Rod, Bar and Strip Steel Hot Dip Line **Steel Annealing Line High Strength Steel Bearings Steel Tubes Shot-Blasted Steel Tubes Glass Mold Plunger**

Pro Series Dimensions



Local and Remote User Interface



- Increase Value
- Decrease Value
- M Menu
- Enter
- Aiming On/Off
- Through Lens Aiming (local interface only)



Local Interface Remote Interface

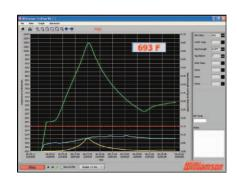
Sample Part Numbers								
A – Model	B – Wavelength	C – Temp Code	Temp Scale	D – Field of View	E – Sensor Output	F – Options	G – Accessories	H – Cable
MW-	20-	20-	F- or C-	FOV3ft/17-	A- or D-	LA-	IM-SB-WC-AP-ESPA2-	CF040
MWF-	20-	20-	F- or C-	FOV6in/15-	A- or D-	Q06-AL-	IM-FOSB-ESPA2-	CF040

Model	Wavelength	Temp Code	Temperature Range Fahrenheit Celsius		Traditional Style Optical Res.	Fiber Optic Optical Res.	Type of Fiber Cable	Max Fiber Cable Length
		10	700-2100°F	375-1150°C	D/17, D/25, D/50, D/75	D/2, D/15, D/35, D/60	Quartz	10ft / 3m
		15	750-2500°F	400-1375°C	D/17, D/25, D/50, D/75	D/2, D/15, D/35, D/60	Quartz	10ft / 3m
	10	20	900-3200°F	475-1750°C	D/25, D/50, D/75, D/90	D/35, D/50	Quartz	25ft/ 7.6m
		30	1000-4000°F	550-2200°C	D/25, D/50, D/75, D/90, D/110	D/35, D/50	Quartz	30ft / 9.1m
		35	1100-4500°F	600-2475°C	D/25, D/50, D/75, D/90, D/110	n/a	n/a	n/a
MW MWF		05	300-900°F	150-475°C	D/17, D/25	D/2, D/8	Quartz	3ft / 91cm
		20	400-1100°F	200-600°C	D/17, D/25, D/50	D/2, D/15	Quartz	10ft / 3m
	20	34	500-1700°F	260-925°C	D/17, D/25, D/50, D/75	D/2, D/15, D/35	Quartz	10ft / 3m
		36	600-1900°F	315-1035°C	D/17, D/25, D/50, D/75, D/100	D/2, D/15, D/35, D/60	Quartz	15ft / 4.6m
		40	900-2700°F	475-1475°C	D/17, D/25, D/50, D/75, D/100	D/35, D/60	Quartz	15ft / 4.6m
	25*	03	200-700°F	95-375°C	D/17	n/a	n/a	n/a

*Wavelength 25 not available as a fiber optic configuration
Note: Not all temperature ranges shown. Consult Williamson for longer fiber cable lengths

E – Sensor Output (Select One)					
Part No.	Description				
А	Set to Analog Output/Input with linear mA output				
D	Set to Digital Communications for operation w/ Interface Module or for 4-wire digital operation				
F – Options (Must Be Specified at Time of Order)					
Part No.	Description				
Tradition	Traditional Style				
LA	Laser Aiming				
VALA	Visual Aiming and Laser Aiming				
Fiber Optic Style					
AL	Built in Aim Light				
FLB	Flanged Lens Barrel				
LBMB	Lens Barrel Mounting Thread, Brass				
4QT	Non-conductive Ceramic Quartz Tip, 4in/102mm long, threads onto end of fiber cable				

ProView PC software



ProView PC software is compatible with Williamson Pro Series sensors. It may be used to log and analyze data and to make remote sensor adjustments.

Multi-Wavelength Technology

Traditional Style Mounting and Protective Accessories

Popular Williamson accessories include: Swivel Bracket (SB), Water Cooling Plate (WC), Air Purge (AP), Protective Cooling Jacket (PCJ) and a selection of Flange Mounts (FMxx)



Swivel Bracket, Water Cooling Plate and Air Purge

Flange Mount (includes AP)

Protective Cooling Jacket

Fiber Optic Mounting and Protective Accessories

To simplify the installation and alignment of the pyrometers, Williamson offers a Fiber Optic Swivel Bracket (FOSB), Sight Tube Swivel Bracket (STSB), and a selection of Flange Mounts (FOFMxx/STFMxx).



Standard Fiber Optic Cable (Gn and Qn)






Cable with Heavy Duty ArmorGuard (AG)

Monofilament Cable (Mn)

Standard fiber optic cables are sealed with a Teflon jacket over a stainless steel sheath and are available in lengths of 3-30 feet (1-9 meters). For added protection, the flexible, lightweight Stainless Steel Braid or heavy duty ArmorGuard is available. These options include an air purge and stainless steel sight tube with a 1 inch pipe thread. For applications with very confined access or a high potential for electromagnetic interference, the monofilament fiber cables with a Teflon sheathing and Teflon outer jacket offer a smaller diameter of 0.05in/1.3mm and non-conductive packaging.



Mounting Brackets
Fiber Optic Flange M
(indludes AP)

G – Accessories						
Part No.	Description					
Traditional Style						
AP	Air Purge					
SB	Swivel Bracket					
FMxx	Flange Mounts*					
PCJ	Protective Cooling Jacket					
	Fiber Optic Style					
FOSB	Fiber Optic Swivel Bracket					
FOMAQ	Non-conductive Fiber Optic Mounting Assembly, Quartz Window					
STSB	Sight Tube Swivel Bracket (for use with SSB & AG)					
FOFMxx	Fiber Optic Flange Mounts*					
STFMxx	Sight Tube Flange Mounts (for use with SSB and AG)*					
	Pro Series – All Models					
IM	Interface Module, 1/4DIN, Outputs, Inputs, Relay Alarms Power to Sensor, Input Power (90-260Vac)					
VCS	Vortex Cooling System includes Filter & Regulator					
ABF	Adjustable Bellows Flange 2" ANSI both ends					
WC	Water Cooling Plate					

^{*}See accessories brochure for complete listing

WILLIAMSON CORPORATION

70 Domino Drive, Concord, Massachusetts 01742
TEL: (978) 369-9607 • FAX: (978) 369-5485 • (800) 300-8367 (USA)
sales@williamsonir.com • www.williamsonir.com

